

SP Distribution

Use of System Charging Statement

NOTICE OF CHARGES

Effective from 1st April 2021

Version 0.1

This statement is in a form to be approved by the Gas and Electricity Markets Authority.

Version Control

Version	Date	Description of version and any changes made

A change-marked version of this statement can be provided upon request.

Contents

1.	Introduction	5
	Validity period Contact details	6
2.	Charge application and definitions	8
	The supercustomer and site-specific billing approaches	8
	Supercustomer billing and payment Site-specific billing and payment	9 10
	Incorrectly allocated charges	15
	Generation charges for pre-2005 designated EHV properties	16
	Provision of billing data	17
	Out of area use of system charges Licensed distribution network operator charges	17 18
	Licence exempt distribution networks	18
3.	Schedule of charges for use of the distribution system	20
4.	Schedule of line loss factors	21
	Role of line loss factors in the supply of electricity	21
	Calculation of line loss factors Publication of line loss factors	21 22
5.	Notes for Designated EHV Properties	23
•	EDCM network group costs	23
	Charges for new Designated EHV Properties	23
	Charges for amended Designated EHV Properties	23
6	Demand-side management Electricity distribution rebates	23 25
	Accounting and administration services	25
	Charges for electrical plant provided ancillary to the grant of use of system	25
	Schedule of fixed adders to recover Supplier of Last Resort and Eligible Bad Debt	20
	ss-through costs	26
	Supplier of Last Resort	26
	Excess Supplier of Last Resort Eligible Bad Debt	26 26
	Tables of Fixed Adders	26
Ар	pendix 1 - Glossary	27
Аp	pendix 2 - Guidance notes	35
	Background	35
	Meter point administration	35 37
	Your charges Reducing your charges	37
	Reactive power and reactive power charges	38
۸	Site-specific EDCM charges	38
	nex 1 - Schedule of charges for use of the distribution system by LV and HV signated Properties, and Unmetered Supplies	41
	nex 2 - Schedule of charges for use of the distribution system by Designated EHV operties (including LDNOs with Designated EHV Properties/end-users)	42
An	nex 3 - Schedule of charges for use of the distribution system by preserved/additional F classes	al 45
	nex 4 - Charges applied to LDNOs with LV and HV end-users	46

Annex 5 - Schedule of line loss factors	48
Annex 6 - Charges for New or Amended Designated EHV Properties	49
Annex 7 - Fixed adders for Supplier of Last Resort and Eligible Bad Debt pass-through	
costs	50

1. Introduction

- 1.1. This statement tells you about our charges and the reasons behind them. It has been prepared consistent with Standard Licence Condition 14 of our Electricity Distribution Licence. The main purpose of this statement is to provide our schedule of charges¹ for the use of our Distribution System and to provide the schedule of Line Loss Factors² that should be applied in Settlement to account for losses from the Distribution System. We have also included guidance notes in Appendix 2 to help improve your understanding of the charges we apply.
- 1.2. Within this statement we use terms such as 'Users' and 'Customers' as well as other terms which are identified with initial capitalisation. These terms are defined in the glossary.
- 1.3. The charges in this statement are calculated using the following methodologies as per the Distribution Connection and Use of System Agreement (DCUSA)³:
 - Common Distribution Charging Methodology (CDCM); for Low Voltage (LV) and High Voltage (HV) Designated Properties as per DCUSA Schedule 16;
 - Extra High Voltage (EHV) Distribution Charging Methodology (EDCM); for Designated EHV Properties as per DCUSA Schedule 17;
 - Price Control Disaggregation Model (PCDM); for Discount Percentages used to calculate the LDNO Use of System charges in the CDCM and EDCM as per DCUSA Schedule 29.
- 1.4. Separate charges are calculated depending on the characteristics of the connection and whether the use of the Distribution System is for demand or generation purposes. Where a generation connection is seen to support the Distribution System the charges will be negative and the Supplier will receive credits for exported energy.
- 1.5. The application of charges to premises can usually be referenced using the Line Loss Factor Class (LLFC) contained in the charge tables. Further information on

PAGE **5** OF **51**SP DISTRIBUTION PLC DECEMBER 2019 V0.1

¹ Charges can be positive or negative.

² Known as adjustment factors in the Distribution Licence and commonly referred to as Loss Adjustment Factors. The schedule of Line Loss Factors will be provided in a revised statement shortly after the Line Loss Factors for the relevant year have been successfully audited by Elexon.

³ The Distribution and Connection Use of System Agreement (DCUSA) available from http://www.dcusa.co.uk/SitePages/Documents/DCUSA-Document.aspx

how to identify and calculate the charge that will apply for your premises is provided in the guidance notes in Appendix 2.

1.6. All charges in this statement are shown **exclusive** of VAT. Invoices will include VAT at the applicable rate.

1.7. The annexes that form part of this statement are also available in spreadsheet format⁴. This spreadsheet contains supplementary information used for charging purposes and a simple model to assist you to calculate charges. This spreadsheet can be downloaded from

https://www.scottishpower.com/pages/connections use of system and metering services.aspx.

Validity period

1.8. This charging statement is valid for services provided from the effective date stated on the front of the statement and remains valid until updated by a revised version or superseded by a statement with a later effective date.

1.9. When using this charging statement, care should be taken to ensure that the relevant statement or statements covering the period that is of interest are used.

1.10. Notice of any revision to the statement will be provided to Users of our Distribution System (with the exception of updates to Annex 6; New or Amended EHV Sites which will be published as an addendum). The latest statements can be downloaded from

https://www.scottishpower.com/pages/connections use of system and metering services.aspx.

Contact details

1.11. If you have any questions about this statement, please contact us at this address:

SP Energy Networks, Network Planning & Regulation

Prenton Way

Birkenhead

Merseyside

CH43 3ET

Email: Commercial@spenergynetworks.co.uk

PAGE 6 OF 51

SP DISTRIBUTION PLC

DECEMBER 2019 V0.1

_

⁴ SPD – Schedule of Charges and Other Tables.xlsx

Tel: 0141 614 5851

1.12. All enquiries regarding reductions to maximum capacities should be addressed

to

SP Energy Networks, Network Planning and Regulation

320 St Vincent Street

Glasgow

G2 5AD

Email: CAPACITYQ@spenergynetworks.co.uk

Tel: 0141 614 1605

All enquiries regarding connection agreements and increases to maximum capacities should be addressed to:

SP Distribution

SP Energy Networks

Network Connections

320 St Vincent Street

Glasgow

G2 5AD

Email: gettingconnected@scottishpower.com

Tel: 0845 270 0785

1.13. For all other queries please contact our general enquiries telephone number:

0330 10 10 444

You can also find us on Facebook and Twitter.

https://www.facebook.com/SPEnergyNetworks

https://twitter.com/SPEnergyNetwork

2. Charge application and definitions

2.1. The following section details how the charges in this statement are applied and billed to Users of our Distribution System.

The supercustomer and site-specific billing approaches

- 2.2. We utilise two billing approaches depending on the type of metering data received:
 - (a) The 'Supercustomer' approach for Customers for whom we receive aggregated consumption data through Settlement; and
 - (b) The 'Site-specific' approach for Customers for whom we receive site-specific consumption data through Settlement.
- 2.3. We receive aggregated consumption data through Settlement for:
 - (a) Domestic and non-domestic Customers for whom Non-Half Hourly (NHH) metering data is used in Settlement (i.e. Customers with MPANs which are registered to Measurement Class A);
 - (b) Customers which are unmetered and are not settled as pseudo Half Hourly (HH) metered (i.e. Customers with MPANs which are registered to Measurement Class B);
 - (c) Domestic Customers for whom HH metering data is used in Settlement (i.e. Customers with MPANs which are registered to Measurement Class F); and
 - (d) Non-domestic Customers for whom HH metering data is used in Settlement and which have whole current (WC) metering (i.e. Customers with MPANs which are registered to Measurement Class G).
- 2.4. We receive site specific consumption data through Settlement for:
 - (a) Non-domestic Customers for whom HH metering data is used in Settlement and which have current transformer (CT) metering (i.e. Customers with MPANs which are registered to measurement class C or E); and
 - (b) Customers which are unmetered and settled as pseudo HH metered (i.e. Customers with MPANs which are registered to measurement class D).

Supercustomer billing and payment

- 2.5. The Supercustomer approach makes use of aggregated data obtained from Suppliers using the 'Aggregated Distribution Use of System (DUoS) Report' data flow.
- 2.6. Invoices are calculated on a periodic basis and sent to each User for whom we transport electricity through our Distribution System. Invoices are reconciled over a period of approximately 14 months to reflect later and more accurate consumption figures.
- 2.7. The charges are applied on the basis of the LLFC assigned to the MPAN, and the units consumed within the time periods specified in this statement. These time periods are not the same as those indicated by the Time Pattern Regime (TPR) assigned to the Standard Settlement Configuration (SSC). All LLFCs are assigned at our sole discretion, based on the tariff application rules set out in the appropriate charging methodology or elsewhere in this statement. Please refer to the section 'Incorrectly allocated charges' if you believe the allocated LLFC or tariff is incorrect.

Supercustomer charges

- 2.8. Supercustomer charges include the following components:
 - a fixed charge, pence/MPAN/day, there will only be one fixed charge applied to each MPAN; and
 - unit charges, pence/kilowatt-hour (kWh); three unit charges will apply depending on the time of day and the type of tariff for which the MPAN is registered.
- 2.9. Users who wish to supply electricity to Customers for whom we receive aggregated data through Settlement (see paragraph 2.3) will be allocated the relevant charge structure set out in Annex 1.
- 2.10. Identification of the appropriate charge can be made by cross-reference to the LLFC.
- 2.11. Valid Settlement Profile Class (PC)/Standard Settlement Configuration (SSC)/Meter Timeswitch Code (MTC) combinations for LLFCs where the Metering System is Measurement Class A or B are detailed in Market Domain Data (MDD).

- 2.12. Where an MPAN has an invalid Settlement combination, the 'Domestic Aggregated' fixed and unit charges will be applied as default until the invalid combination is corrected. Where there are multiple SSC/TPR combinations, the default 'Domestic Aggregated' fixed and unit charges will be applied for each invalid SSC/TPR combination.
- 2.13. The 'Domestic Aggregated (related MPAN)' and 'Non-Domestic Aggregated (related MPAN)' charges are supplementary to their respective primary MPAN charge.

Site-specific billing and payment

- 2.14. The site-specific billing and payment approach makes use of HH metering data at premises level received through Settlement.
- 2.15. Invoices are calculated on a periodic basis and sent to each User for whom we transport electricity through our Distribution System. Where an account is based on estimated data, the account shall be subject to any adjustment that may be necessary following the receipt of actual data from the User.
- 2.16. The charges are applied on the basis of the LLFCs assigned to the MPAN (or the (MSID) for Central Volume Allocation (CVA) sites), and the units consumed within the time periods specified in this statement.
- 2.17. All LLFCs are assigned at our sole discretion, based on the tariff application rules set out in the appropriate charging methodology or elsewhere in this statement. Please refer to the section 'Incorrectly allocated charges' if you believe the allocated LLFC or tariff is incorrect. Where an incorrectly applied LLFC is identified, we may at our sole discretion apply the correct LLFC and/or charges.

Site-specific billed charges

- 2.18. Site-specific billed charges for LV and HV Designated Properties may include the following components:
 - a fixed charge, pence/MPAN/day or pence/MSID/day;
 - a capacity charge, pence/kilovolt-ampere (kVA)/day, for Maximum Import Capacity (MIC) and/or Maximum Export Capacity (MEC);
 - an excess capacity charge, pence/kVA/day, if a site exceeds its MIC and/or MEC;

- three unit charges, pence/kWh, depending on the time of day and the type of tariff for which the MPAN is registered; and
- a reactive power charge, pence/kilovolt-ampere reactive hour (kVArh), for each unit in excess of the reactive charge threshold.
- 2.19. Users who wish to supply electricity to Customers for whom we receive site-specific data through Settlement (see paragraph 2.4) will be allocated the relevant charge structure dependent upon the voltage and location of the Metering Point.
- 2.20. Fixed charges are generally levied on a pence per MPAN/MSID per day basis.
- 2.21. LV and HV Designated Properties will be charged in accordance with the CDCM and allocated the relevant charge structure set out in Annex 1.
- 2.22. Designated EHV Properties will be charged in accordance with the EDCM and allocated the relevant charge structure set out in Annex 2.
- 2.23. Where LV and HV Designated Properties or Designated EHV Properties have more than one point of connection (as identified in the Connection Agreement) then separate charges will be applied to each point of connection.

Time periods

- 2.24. The time periods for the application of unit charges to metered LV and HV Designated Properties are detailed in Annex 1. We have not issued a notice to change the time bands.
- 2.25. The time periods for the application of unit charges to Unmetered Supply Exit Points are detailed in Annex 1. We have not issued a notice to change the time bands.
- 2.26. The time periods for the application of unit charges to Designated EHV Properties are detailed in Annex 2. We have not issued a notice to change the time bands.

Application of capacity charges

2.27. The following sections explain the application of capacity charges and exceeded capacity charges.

Chargeable capacity

2.28. The chargeable capacity is, for each billing period, the MIC/MEC, as detailed below.

- 2.29. The MIC/MEC will be agreed with us at the time of connection or pursuant to a later change in requirements. Following such an agreement (be it at the time of connection or later) no reduction in MIC/MEC will be allowed for a 12 month period.
- 2.30. Reductions to the MIC/MEC may only be permitted once in a 12 month period. Where the MIC/MEC is reduced the new lower level will be agreed with reference to the level of the Customer's maximum import and/or export demand respectively. The new MIC/MEC will be applied from the start of the next billing period after the date that the request was received. It should be noted that, where a new lower level is agreed, the original capacity may not be available in the future without the need for network reinforcement and associated charges.
- 2.31. In the absence of an agreement, the chargeable capacity, save for error or omission, will be based on the last MIC/MEC that we have previously agreed for the relevant premises' connection. A Customer can seek to agree or vary the MIC/MEC by contacting us using the contact details in section 1.12.

Exceeded capacity

2.32. Where a Customer takes additional unauthorised capacity over and above the MIC/MEC, the excess will be classed as exceeded capacity. The exceeded portion of the capacity will be charged at the excess capacity charge p/kVA/day rate, based on the difference between the MIC/MEC and the actual capacity used. This will be charged for the full duration of the billing period in which the breach occurs.

Demand exceeded capacity

Demand exceeded capacity = $\max(2 \times \sqrt{AI^2 + \max(RI, RE)^2} - MIC, 0)$

Where:

AI = Active import (kWh)

RI = Reactive import (kVArh)

RE = Reactive export (kVArh)

MIC = Maximum import capacity (kVA)

2.33. Only reactive import and reactive export values occurring at times of active import are used in the calculation. For sites which are importing and exporting in the same half hour, i.e. where active import is not equal to zero and active export is not equal to zero, use zero for reactive import and reactive export when calculating capacity taken.

2.34. This calculation is completed for every half hour and the maximum value from the billing period is applied.

Generation exceeded capacity

Generation exceeded capacity = $max(2 \times \sqrt{AE^2 + max(RI, RE)^2} - MEC, 0)$

Where:

AE = Active export (kWh)

RI = Reactive import (kVArh)

RE = Reactive export (kVArh)

MEC = Maximum export capacity (kVA)

- 2.35. Only reactive import and reactive export values occurring at times of active export are used in the calculation. For sites which are importing and exporting in the same half hour, i.e. where active import is not equal to zero and active export is not equal to zero, use zero for reactive import and reactive export when calculating capacity taken.
- 2.36. This calculation is completed for every half hour and the maximum value from the billing period is applied.

Standby capacity for additional security on site

2.37. Where standby capacity charges are applied, the charge will be set at the same rate as that applied to normal MIC. Should a Customer's request for additional security of supply require the provision of capacity from two different sources, we reserve the right to charge for the capacity held at each source.

Minimum capacity levels

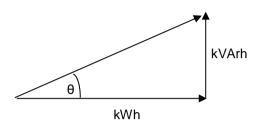
2.38. There is no minimum capacity threshold.

Application of charges for excess reactive power

2.39. When an individual HH metered MPAN's reactive power (measured in kVArh) at LV and HV Designated Properties exceeds 33% of its total active power (measured in kWh) in any given half hour, excess reactive power charges will apply. This threshold is equivalent to an average power factor of 0.95 during that half hour. Any reactive units in excess of the 33% threshold are charged at the rate appropriate to the particular charge.

2.40. Power Factor is calculated as follows:

 $Cos \theta = Power Factor$



2.41. The chargeable reactive power is calculated as follows:

Demand chargeable reactive power

Demand chargeable kVArh =
$$\max \left(\max \left(RI, RE \right) - \left(\sqrt{\frac{1}{0.95^2} - 1} \right) \times AI \right) 0 \right)$$

Where:

AI = Active import (kWh)

RI = Reactive import (kVArh)

RE = Reactive export (kVArh)

- 2.42. Only reactive import and reactive export values occurring at times of active import are used in the calculation. For sites which are importing and exporting in the same half hour i.e. where active import is not equal to zero and active export is not equal to zero, no calculation for that half hour is made and the result for that half hour would be zero.
- 2.43. The square root calculation will be to two decimal places.
- 2.44. This calculation is completed for every half hour and the values summated over the billing period.

Generation chargeable reactive power

Generation chargeable kVArh =
$$\max \left(\max(RI,RE) - \left(\sqrt{\frac{1}{0.95^2} - 1} \times AE \right), 0 \right)$$

Where:

AE = Active export (kWh)

RI = Reactive import (kVArh)

RE = Reactive export (kVArh)

- 2.45. Only reactive import and reactive export values occurring at times of active export are used in the calculation. For sites which are importing and exporting in the same half hour i.e. where active import is not equal to zero and active export is not equal to zero, no calculation for that half hour is made and the result for that half hour would be zero.
- 2.46. The square root calculation will be to two decimal places.
- 2.47. This calculation is completed for every half hour and the values summated over the billing period.

Incorrectly allocated charges

- 2.48. It is our responsibility to apply the correct charges to each MPAN/MSID. The allocation of charges is based on the voltage of connection, import/export details including multiple MPANs, metering information and, for some tariffs, the metering location.
- 2.49. We are responsible for deciding the voltage of connection. Generally this is determined by where the metering is located and where responsibility for the electrical equipment transfers from us to the connected Customer.
- 2.50. The Supplier determines and provides us with the metering information and data to enable us to allocate charges. The metering information and data is likely to change over time if, for example, a Supplier changes an MPAN from non-domestic to domestic following a change of use at the premises. When we are notified this has happened we will change the allocation of charges accordingly.
- 2.51. If it has been identified that a charge may have been incorrectly allocated due to the metering information and/or data then a request for investigation should be made to the Supplier.
- 2.52. Where it has been identified that a charge may have been incorrectly allocated due to the voltage of connection, import/export details or metering location then a request to investigate the applicable charges should be made to us. Requests from persons other than the Customer or the current Supplier must be accompanied by a Letter of Authority from the Customer; the current Supplier

- must also acknowledge that they are aware a request has been made. Any request must be supported by an explanation of why it is believed that the current charge should be changed, along with supporting information including, where appropriate, photographs of metering positions or system diagrams. Any request to change the current charge that also includes a request for backdating must include justification as to why it is considered appropriate to backdate the change.
- 2.53. An administration charge (covering our reasonable costs) may be made if a technical assessment or site visit is required, but we will not apply any charge where we agree to the change request.
- 2.54. Where we agree that the current LLFC/charge should be changed, we will then allocate the appropriate set of charges for the connection. Any adjustment will be applied from the date of the request, back to either the date of the incorrect allocation, or; up to the maximum period specified by the Limitation Act (1980) in England and Wales, which covers a six year period from the date of request, and the Prescription and Limitation (Scotland) Act 1973, which covers a five year period from the date of request; whichever is the shorter.
- 2.55. Any credit or additional charge will be issued to the relevant Supplier(s) effective during the period of the change.
- 2.56. Should we reject the request (as per paragraph 2.56) a justification will be provided to the requesting party. We shall not unreasonably withhold or delay any decision on a request to change the charges applied and would expect to confirm our position on the request within three months of the date of request.

Generation charges for pre-2005 designated EHV properties

- 2.57. Designated EHV Properties that were connected to the Distribution System under a pre-2005 connection charging policy are eligible for exemption from Use of System (UoS) charges for generation unless one of the following criteria has been met:
 - 25 years have passed since their first energisation/connection date (i.e. Designated EHV Properties with Connection Agreements dated prior to 1st April 2005, and for which 25 years has passed since their first energisation/connection date will receive UoS charges for generation from the next charging year following the expiry of their 25 years exemption, (starting 1st April), or

 the person responsible for the Designated EHV Property has provided notice to us that they wish to opt in to UoS charges for generation.

If a notice to opt in has been provided there will be no further opportunity to opt out.

2.58. Furthermore, if an exempt Customer makes an alteration to its export requirement then the Customer may be liable to be charged for the additional capacity required for energy imported or exported. For example, where a generator increases its export capacity the incremental increase in export capacity will attract UoS charges as with other non-exempt generators.

Provision of billing data

- 2.59. Where HH metering data is required for UoS charging and this is not provided in accordance with the BSC or DCUSA, such metering data shall be provided to us by the User of the system in respect of each calendar month within five working days of the end of that calendar month.
- 2.60. The metering data shall identify the amount of energy conveyed across the Metering System in each half hour of each day and shall separately identify active and reactive import and export. Metering data provided to us shall be consistent with that received through the metering equipment installed.
- 2.61. Metering data shall be provided in an electronic format specified by us from time to time and, in the absence of such specification, metering data shall be provided in a comma-separated text file in the format of Master Registration Agreement (MRA) data flow D0036⁵ (as agreed with us). The data shall be emailed to <u>UoS ADMINISTRATORS@spenergynetworks.co.uk</u>.
- 2.62. We require details of reactive power imported or exported to be provided for all Measurement Class C and E sites. It is also required for CVA sites and Exempt Distribution Network boundaries with difference metering. We reserve the right to levy a charge on Users who fail to provide such reactive data. In order to estimate missing reactive data, a power factor of 0.9 lag will be applied to the active consumption in any half hour.

Out of area use of system charges

2.63. We do not operate networks outside our Distribution Services Area.

PAGE **17** OF **51**SP DISTRIBUTION PLC DECEMBER 2019 V0.1

⁵ MRA Data Transfer Catalogue available from https://dtc.mrasco.com/

Licensed distribution network operator charges

- 2.64. Licensed Distribution Network Operator (LDNO) charges are applied to LDNOs who operate Embedded Networks within our Distribution Services Area.
- 2.65. The charge structure for LV and HV Designated Properties embedded in networks operated by LDNOs will mirror the structure of the 'All-the-way' charge and is dependent upon the voltage of connection of each embedded network to our Distribution System. The relevant charge structures are set out in Annex 4.
- 2.66. Where a NHH metered MPAN has an invalid Settlement combination, the 'LDNO LV: Domestic Aggregated' fixed and unit charges will be applied as default until the invalid combination is corrected. Where there are multiple SSC/TPR combinations, the default 'LDNO LV: Domestic Aggregated' fixed and unit charges will be applied for each invalid SSC/TPR combination.
- 2.67. The charge structure for Designated EHV Properties embedded in networks operated by LDNOs will be calculated individually using the EDCM. The relevant charge structures are set out in Annex 2.
- 2.68. For Nested Networks the relevant charging principles set out in DCUSA Schedule 21 will apply.

Licence exempt distribution networks

- 2.69. The Electricity and Gas (Internal Market) Regulations 2011⁶ introduced new obligations on owners of licence exempt distribution networks (sometimes called private networks) including a duty to facilitate access to electricity and gas suppliers for Customers within those networks.
- 2.70. When Customers (both domestic and commercial) are located within a licence exempt distribution network and require the ability to choose their own Supplier this is called 'third party access'. These embedded Customers will require an MPAN so that they can have their electricity supplied by a Supplier of their choice.
- 2.71. Licence exempt distribution networks owners can provide third party access using either full settlement metering or the difference metering approach.

Full settlement metering

2.72. This is where a licence exempt distribution network is set up so that each embedded installation has an MPAN and Metering System and therefore all

PAGE **18** OF **51**SP DISTRIBUTION PLC DECEMBER 2019 V0.1

⁶ The Electricity and Gas (Internal Market) Regulations 2011 available from http://www.legislation.gov.uk/uksi/2011/2704/contents/made

Customers purchase electricity from their chosen Supplier. In this case there are no Settlement Metering Systems at the boundary between the licensed Distribution System and the licence exempt distribution network.

2.73. In this approach our UoS charges will be applied to each MPAN.

Difference metering

2.74. This is where one or more, but not all, Customers on a licence exempt distribution network choose their own Supplier for electricity supply to their premises. Under this approach, the Customers requiring third party access on the licence exempt distribution network will have their own MPAN and must have a HH Metering System.

Gross settlement

- 2.75. Where one of our MPANs prefix 18 is embedded within a licence exempt distribution network connected to our Distribution System, and difference metering is in place for Settlement purposes and we receive gross measurement data for the boundary MPAN, we will continue to charge the boundary MPAN Supplier for use of our Distribution System. No charges will be levied by us directly to the Customer or Supplier of the embedded MPAN(s) connected within the licence exempt distribution network.
- 2.76. We require that gross metered data for the boundary of the connection is provided to us. Until a new industry data flow is introduced for the sending of such gross data, gross metered data shall:
 - be provided in a text file in the format of the D0036 or D0275 MRA data flow;
 - the text file shall be emailed to uosadminsrators@spenergynetworks.co.uk;
 - the title of the email should also contain the phrase "gross data for difference metered private network" and contain the metering reference specified by us in place of the Settlement MPAN; and
 - the text filename shall be formed of the metering reference specified by us followed by a hyphen and followed by a timestamp in the format YYYYMMDDHHMMSS and followed by ".txt".
- 2.77. For the avoidance of doubt, the reduced difference metered measurement data for the boundary connection that is to enter Settlement should continue to be sent using the Settlement MPAN.

3. Schedule of charges for use of the distribution system

- 3.1. Tables listing the charges for use of our Distribution System are published in annexes to this document.
- 3.2. These charges are also listed in a spreadsheet which is published with this statement and can be downloaded from https://www.scottishpower.com/pages/connections use of system and metering services.aspx.
- 3.3. Annex 1 contains the charges applied to LV and HV Designated Properties.
- 3.4. Annex 2 contains the charges applied to our Designated EHV Properties and charges applied to LDNOs for Designated EHV Properties connected to their Distribution Systems.
- 3.5. Annex 3 contains details of any preserved and additional charges that are valid at this time. Preserved charges are mapped to an appropriate charge and are closed to new Customers.
- 3.6. Annex 4 contains the charges applied to LDNOs in respect of LV and HV Designated Properties connected to their Distribution Systems.
- 3.7. Annex 4 contains the charges applied to LV and HV Designated Properties that are embedded in an Exempt Distribution Network where Net Settlement of metered data is applied.

4. Schedule of line loss factors

Role of line loss factors in the supply of electricity

- 4.1. Electricity entering or exiting our Distribution System is adjusted to take account of energy that is lost⁷ as it is distributed through the network. This adjustment does not affect distribution charges but is used in energy settlement to take metered consumption to a notional Grid Supply Point so that Suppliers' purchases take account of the energy lost on the Distribution System.
- 4.2. We are responsible for calculating the Line Loss Factors (LLFs) and providing these to Elexon. Elexon is the company that manages the BSC.
- 4.3. LLFs are used to adjust the Metering System volumes to take account of losses on the Distribution System.

Calculation of line loss factors

- 4.4. LLFs are calculated in accordance with BSCP128, which sets out the procedure and principles with which our LLF methodology must comply. It also defines the procedure and timetable by which LLFs are reviewed and submitted.
- 4.5. LLFs are calculated for a set number of time periods during the year using either a generic or site-specific method. The generic method is used for sites connected at LV or HV and the site-specific method is used for sites connected at EHV or where a request for site-specific LLFs has been agreed. Generic LLFs will be applied as a default to all new EHV sites until sufficient data is available for a sitespecific calculation.

Where the usage profile for a given site contains insufficiently large consumption or generation volumes to enable calculation of realistic Site Specific LLFs then a default calculation, or default replacement process shall be undertaken. The definition of EHV used for LLF purposes differs from the definition used for defining Designated EHV Properties in the EDCM. The definition used for LLF purposes can be found in our LLF methodology, which can be found on the Elexon website⁸.

PAGE **21** OF **51**SP DISTRIBUTION PLC DECEMBER 2019 V0.1

_

⁷ Energy can be lost for technical and non-technical reasons and losses normally occur by heat dissipation through power flowing in conductors and transformers. Losses can also reduce if a customer's action reduces power flowing in the distribution network. This might happen when a customer generates electricity and the produced energy is consumed locally.

⁸ BSCP128: Production, Submission, Audit and Approval of Line Loss Factors https://www.elexon.co.uk/csd/bscp128-production-submission-audit-and-approval-of-line-loss-factors/

Publication of line loss factors

- 4.6. The LLFs used in Settlement are published on the Elexon Portal⁹. The website contains the LLFs in standard industry data formats and in a summary form. A user guide with details on registering and using the portal is also available.
- 4.7. BSCP128 sets out the timetable by which LLFs are submitted and audited. The submission and audit occurs between September and December in the year prior to the LLFs becoming effective. Only after the completion of the audit at the end of December and BSC approval are the final LLFs published.
- 4.8. As this statement is published a complete year before the LLFs for the charging year have been produced, Annex 5 is intentionally left blank. This statement will be reissued with Annex 5 populated once the LLFs have been calculated and audited. This should typically be more than three months prior to the statement coming into force.
- 4.9. When using the tables in Annex 5, reference should be made to the LLFC allocated to the MPAN to find the appropriate values.

_

⁹ The Elexon Portal can be accessed from www.elexonportal.co.uk

5. Notes for Designated EHV Properties

EDCM network group costs

- 5.1. A table is provided in the accompanying spreadsheet which shows the underlying Forward Cost Pricing (FCP) network group costs used to calculate the current EDCM charges. This spreadsheet "SPD Schedule of Charges and Other Tables xlsx" is available to download from our website.
- 5.2. These are illustrative of the modelled costs at the time that this statement was published. A new connection will result in changes to current network utilisations, which will then form the basis of future prices. The charge determined in this statement will not necessarily be the charge in subsequent years because of the interaction between new and existing network connections and any other changes made to our Distribution System which may affect charges.

Charges for new Designated EHV Properties

- 5.3. Charges for any new Designated EHV Properties calculated after publication of the current statement will be published on our website in an addendum to that statement as and when necessary. The addendum will include charge information of the type found in Annex 2, and LLFs as found in Annex 5.
- 5.4. The form of the addendum is detailed in Annex 6 to this statement.
- 5.5. The new Designated EHV Properties' charges will be added to Annex 2 in the next full statement released.

Charges for amended Designated EHV Properties

5.6. Where an existing Designated EHV Property is modified and energised in the charging year, we may revise the EDCM charges for the modified Designated EHV Property. If revised charges are appropriate, an addendum will be sent to all relevant parties and published as a revised 'Schedule of Charges and other tables' spreadsheet on our website. The modified Designated EHV Property charges will be added to Annex 2 in the next full statement released.

Demand-side management

5.7. New or existing Designated EHV Property Customers may wish to offer part of their MIC to be interruptible by us (for active network management purposes other than normal planned or unplanned outages) in order to benefit from any reduced UoS charges calculated using the EDCM.

- 5.8. Several options exist in which we may agree for some or the entire MIC to be interruptible. Under the EDCM the applicable demand capacity costs would be based on the MIC minus the capacity subject to interruption.
- 5.9. If you are interested in making part or all of your MIC interruptible as an integral irrevocable feature of a new connection or modification to an existing connection you should in the first instance contact our connections function;

By email to: gettingconnected@scottishpower.com

• By telephone: 0845 270 0785

• By address :

Scottish Power

SP Energy Networks Networks

Network Connections

320 St Vincent Street

Glasgow

G2 5AD

6. Electricity distribution rebates

6.1. We have neither given nor announced any DUoS rebates to Users in the 12 months preceding the date of publication of this version of the statement.

7. Accounting and administration services

- 7.1. We reserve the right to impose payment default remedies. The remedies are as set out in DCUSA where applicable or else as detailed in the following paragraph.
- 7.2. If any invoices that are not subject to a valid dispute remain unpaid on the due date, late payment interest (calculated at base rate plus 8%) and administration charges may be imposed.
- 7.3. Our administration charges are detailed in the following table. These charges are set at a level which is in line with the Late Payment of Commercial Debts Act;

Size of Unpaid Debt	Late Payment Fee
Up to £999.99	£40.00
£1,000 to £9,999.99	£70.00
£10,000 or more	£100.00

8. Charges for electrical plant provided ancillary to the grant of use of system

8.1. "None"

9. Schedule of fixed adders to recover Supplier of Last Resort and Eligible Bad Debt pass-through costs

Supplier of Last Resort

9.1. In accordance with Standard Condition 38B 'Treatment of payment claims for last-resort supply where Valid Claim is received on or after 1 April 2019' ('SLC38B') of our Electricity Distribution Licence, and subject to paragraph 9 of that condition, our charges will recover the amount of payments in Regulatory Year t-2 made in response to Last Resort Supply Payment claims. In accordance with Charge Restriction Condition 2B 'Calculation of Allowed Pass-Through Items' ('CRC2B'), specifically paragraph 35 of that condition, other relevant adjustments may also be included.

Excess Supplier of Last Resort

- 9.2. In accordance with paragraph 9 of SLC38B, we may amend previously published charges as a result of Last Resort Supply Payment claims which breach the Materiality Threshold.
- 9.3. In such instance, we will include the fixed charge adder to recover these costs separately to the charges calculated in accordance with paragraph 9.1. The Excess Supplier of Last Resort fixed adder therefore represents an increase to previously published charges only.

Eligible Bad Debt

9.4. In accordance with CRC2B, specifically paragraph 39 of that condition, our charges will recover the amount of use of system bad debt the Authority has consented to be recovered. This includes use of system bad debt our charges are recovering on behalf of Independent Distribution Network Operators (IDNOs), in accordance with Standard Licence Condition 38C 'Treatment of Valid Bad Debt Claims' ('SLC38C'), and specifically paragraph 4 of that condition, plus any amounts being returned by us, including on behalf of IDNOs.

Tables of Fixed Adders

9.5. Tables listing the charges to recover Supplier of Last Resort and Eligible Bad Debt pass-through costs are published in annex 7 to this document.

Appendix 1 - Glossary

1.1. The following definitions, which can extend to grammatical variations and cognate expressions, are included to aid understanding:

Term	Definition
All-the-way Charge	A charge that is applicable to an end user rather than an LDNO. An end user in this context is a Supplier/User who has a registered MPAN or MSID and is using the Distribution System to transport energy on behalf of a Customer.
Balancing and Settlement Code (BSC)	The BSC contains the governance arrangements for electricity balancing and settlement in Great Britain. An overview document is available from www.elexon.co.uk/ELEXON Documents/trading_arrangements.pdf .
Balancing and Settlement Code Procedure (BSCP)	A document of that title, as established or adopted and from time to time modified by the Panel in accordance with The Code, setting out procedures to be complied with (by Parties, Party Agents, BSC Agents, BSCCo, the Panel and others) in, and other matters relating to, the implementation of The Code;
Common Distribution Charging Methodology (CDCM)	The CDCM used for calculating charges to Designated Properties as required by standard licence condition 13A of the Electricity Distribution Licence.
Connection Agreement	An agreement between an LDNO and a Customer which provides that that Customer has the right for its connected installation to be and remain directly or indirectly connected to that LDNO's Distribution System
Central Volume Allocation (CVA)	As defined in the BSC.
Customar	A person to whom a User proposes to supply, or for the time being supplies, electricity through an exit point, or from who, a User or any relevant exempt supplier, is entitled to recover charges, compensation or an account of profits in respect of electricity supplied through an exit point;
Customer	Or
	A person from whom a User purchases, or proposes to purchase, electricity, at an entry point (who may from time to time be supplied with electricity as a Customer of that User (or another electricity supplier) through an exit point).
Designated EHV Properties	As defined in standard condition 13B of the Electricity Distribution Licence.

Term	Definition
Designated Properties	As defined in standard condition 13A of the Electricity Distribution Licence.
Distribution Connection and Use of System Agreement	The DCUSA is a multi-party contract between the licensed electricity distributors, suppliers, generators and Offshore Transmission Owners of Great Britain.
(DCUSA)	It is a requirement that all licensed electricity distributors and suppliers become parties to the DCUSA.

Term	Defir	nition	
	MPA	e are unique IDs that can be N, to identify your LDNO. The ators can be found on their we	charges for other network
	ID	Distribution Service Area	Company
	10	East of England	UK Power Networks
	11	East Midlands	Western Power Distribution
	12	London	UK Power Networks
	13	Merseyside and North Wales	Scottish Power
	14	Midlands	Western Power Distribution
	15	Northern	Northern Powergrid
	16	North Western	Electricity North West
	17	Scottish Hydro Electric (and embedded networks in other areas)	Scottish Hydro Electric Power Distribution plc
	18	South Scotland	Scottish Power
	19	South East England	UK Power Networks
	20	Southern Electric (and embedded networks in other areas)	Southern Electric Power Distribution plc
Distributor IDs	21	South Wales	Western Power Distribution
Distributor 120	22	South Western	Western Power Distribution
	23	Yorkshire	Northern Powergrid
	24	All	Independent Power Networks
	25	All	ESP Electricity
	26	All	Energetics Electricity Ltd
	27	All	The Electricity Network Company Ltd
	29	All	Harlaxton Energy Networks
	30	All	Leep Electricity Networks Ltd
	31	All	UK Power Distribution Ltd
	32	All	Energy Assets Networks Limited
	33	All	Eclipse Power Networks Ltd
	34	All	Murphy Power Distribution Ltd
	35	All	Fulcrum Electricity Assets Ltd
	36	All	Vattenfall Networks Ltd

Term	Definition
Distribution Network Operator (DNO)	An electricity distributor that operates one of the 14 distribution services areas and in whose Electricity Distribution Licence the requirements of Section B of the standard conditions of that licence have effect.
Distribution Services Area	The area specified by the Gas and Electricity Markets Authority within which each DNO must provide specified distribution services.
	The system consisting (wholly or mainly) of electric lines owned or operated by an authorised distributor that is used for the distribution of electricity from:
	 Grid Supply Points or generation sets or other entry points
	to the points of delivery to:
Distribution System	Customers or Users or any transmission licensee in its capacity as operator of that licensee's transmission system or the Great Britain (GB) transmission system and includes any remote transmission assets (owned by a transmission licensee within England and Wales)
	that are operated by that authorised distributor and any electrical plant, electricity meters, and metering equipment owned or operated by it in connection with the distribution of electricity, but does not include any part of the GB transmission system.
EHV Distribution Charging Methodology (EDCM)	The EDCM used for calculating charges to Designated EHV Properties as required by standard licence condition 13B of the Electricity Distribution Licence.
Electricity Distribution Licence	The Electricity Distribution Licence granted or treated as granted pursuant to section 6(1) of the Electricity Act 1989.
Electricity Distributor	Any person who is authorised by an Electricity Distribution Licence to distribute electricity.
Embedded Network	An electricity Distribution System operated by an LDNO and embedded within another Distribution System.
Engineering Recommendation P2/6	A document of the Energy Networks Association, which defines planning standards for security of supply and is referred to in Standard Licence Condition 24 of our Electricity Distribution Licence.
Entry Point	A boundary point at which electricity is exported onto a Distribution System from a connected installation or from another Distribution System, not forming part of the total system (boundary point and total system having the meaning given to those terms in the BSC).

Term	Definition
Exit Point	A point of connection at which a supply of electricity may flow from the Distribution System to the Customer's installation or User's installation or the Distribution System of another person.
Extra High Voltage (EHV)	Nominal voltages of 22kV and above.
Gas and Electricity Markets Authority (GEMA)	As established by the Utilities Act 2000.
Grid Supply Point (GSP)	A metered connection between the National Grid Electricity Transmission system and the licensee's distribution system at which electricity flows to or from the Distribution System.
GSP group	A distinct electrical system that is supplied from one or more GSPs for which total supply into the GSP group can be determined for each half hour.
High Voltage (HV)	Nominal voltages of at least 1kV and less than 22kV.
Invalid Settlement Combination	A Settlement combination that is not recognised as a valid combination in market domain data - see https://www.elexonportal.co.uk/MDDVIEWER .
kVA	Kilovolt ampere.
kVArh	Kilovolt ampere reactive hour.
kW	Kilowatt.
kWh	Kilowatt hour (equivalent to one "unit" of electricity).
Licensed Distribution Network Operator (LDNO)	The holder of a Licence to distribute electricity.
Line Loss Factor (LLF)	The factor that is used in Settlement to adjust the metering system volumes to take account of losses on the distribution system.
Line Loss Factor Class (LLFC)	An identifier assigned to an SVA metering system which is used to assign the LLF and use of system charges.
Load Factor	$= \frac{annual\ consumption\ (kWh)}{maximum\ demand\ (kW) \times hours\ in\ year}$
Low Voltage (LV)	Nominal voltages below 1kV.
Market Domain Data (MDD)	MDD is a central repository of reference data available to all Users involved in Settlement. It is essential to the operation of SVA trading arrangements.

Term	Definition	
Maximum Export Capacity (MEC)	The MEC of apparent power expressed in kVA that has been agreed can flow through the entry point to the Distribution System from the Customer's installation as specified in the connection agreement.	
Maximum Import Capacity (MIC)	The MIC of apparent power expressed in kVA that has been agreed can flow through the exit point from the Distribution System to the Customer's installation as specified in the connection agreement.	
Measurement Class	 A classification of Metering Systems used in the BSC which indicates how consumption is measured, i.e.: Measurement Class A – non-half hourly metering equipment; Measurement Class B – non-half hourly unmetered supplies; Measurement Class C – half hourly metering equipment at or above 100kW premises; Measurement Class D – half hourly unmetered supplies; Measurement Class E – half hourly metering equipment below 100kW premises with CT; Measurement Class F – half hourly metering equipment at below 100kW premises with CT or whole current, and at domestic premises; and Measurement Class G – half hourly metering equipment at below 100kW premises with whole current and not at domestic premises. 	
Meter Timeswitch Code (MTC)	MTCs are three digit codes allowing suppliers to identify the metering installed in Customers' premises. They indicate whether the meter is single or multi-rate, pre-payment or credit, or whether it is 'related' to another meter. Further information can be found in MDD.	
Metering Point	The point at which electricity that is exported to or imported from the licensee's Distribution System is measured, is deemed to be measured, or is intended to be measured and which is registered pursuant to the provisions of the MRA. For the purposes of this statement, GSPs are not 'Metering Points'.	
Metering Point Administration Number (MPAN)	A number relating to a Metering Point under the MRA.	
Metering System	Particular commissioned metering equipment installed for the purposes of measuring the quantities of exports and/or imports at the exit point or entry point.	
Metering System Identifier (MSID)	MSID is a term used throughout the BSC and its subsidiary documents and has the same meaning as MPAN as used under the MRA.	

Term	Definition
Master Registration Agreement (MRA)	The Master Registration Agreement (MRA) provides a governance mechanism to manage the processes established between electricity suppliers and distribution companies to enable electricity suppliers to transfer customers. It includes terms for the provision of Metering Point Administration Services (MPAS) Registrations.
Nested Networks	This refers to a situation where there is more than one level of Embedded Network and therefore nested Distribution Systems between LDNOs (e.g. host DNO→primary nested DNO→ secondary nested DNO→customer).
Ofgem	Office of Gas and Electricity Markets – Ofgem is governed by GEMA and is responsible for the regulation of the distribution companies.
Profile Class (PC)	A categorisation applied to NHH MPANs and used in settlement to group customers with similar consumption patterns to enable the calculation of consumption profiles.
Settlement	The determination and settlement of amounts payable in respect of charges (including reconciling charges) in accordance with the BSC.
Settlement Class (SC)	The combination of Profile Class, Line Loss Factor Class, Time Pattern Regime and Standard Settlement Configuration, by Supplier within a GSP group and used for Settlement.
Standard Settlement Configuration (SSC)	A standard metering configuration relating to a specific combination of Time Pattern Regimes.
Supercustomer	The method of billing Users for use of system on an aggregated basis, grouping together consumption and standing charges for all similar NHH metered Customers or aggregated HH metered Customers.
Supercustomer DUoS Report	A report of profiled data by Settlement Class providing counts of MPANs and units consumed.
Supplier	An organisation with a supply licence responsible for electricity supplied to and/or exported from a metering point.
Supplier Volume Allocation (SVA)	As defined in the BSC.
Time Pattern Regime (TPR)	The pattern of switching behaviour through time that one or more meter registers follow.
Unmetered Supplies	Exit points deemed to be suitable as unmetered supplies as permitted in the Electricity (Unmetered Supply) Regulations 2001 and where operated in accordance with BSC procedure 520 ¹⁰ .

_

 $^{^{10} \} Balancing \ and \ Settlement \ Code \ Procedures \ are \ available \ from \ \underline{http://www.elexon.co.uk/pages/bscps.aspx}$

Term	Definition
Use of System Charges	Charges which are applicable to those parties which use the Distribution System.
User	Someone that has a use of system agreement with the DNO e.g. a supplier, generator or other LDNO.

Appendix 2 - Guidance notes¹¹

Background

- 1.1. The electricity bill from your Supplier contains an element of charge to cover electricity distribution costs. This distribution charge covers the cost of operating and maintaining a safe and reliable Distribution System that forms the 'wires' that transport electricity between the national transmission system and end users such as homes and businesses. Our Distribution System includes overhead lines, underground cables, as well as substations and transformers.
- 1.2. In most cases, your Supplier is invoiced for the distribution charge and this is normally part of your total bill. In some cases, for example business users, the Supplier may pass through the distribution charge as an identifiable line item on the electricity bill.
- 1.3. Where electricity is generated at a premises your Supplier may receive a credit for energy that is exported on to the Distribution System. These credits are intended to reflect that the exported generation may reduce the need for traditional demand led reinforcement of the Distribution System.
- 1.4. Understanding your distribution charges could help you reduce your costs and increase your credits. This is achieved by understanding the components of the charge to help you identify whether there may be opportunities to change the way you use the Distribution System.

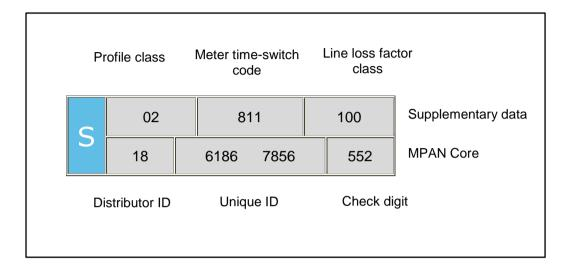
Meter point administration

- 1.5. We are responsible for managing the electricity supply points that are connected to our Distribution System. Typically, every supply point is identified by a Meter Point Administration Number (MPAN). A few supply points may have more than one MPAN depending on the metering configuration (e.g. a school which may have an MPAN for the main supply and an MPAN for catering).
- 1.6. The full MPAN is a 21 digit number, preceded by an 'S' and includes supplementary data. The MPAN applicable to a supply point is found on the electricity bill from your Supplier. This number enables you to establish who your electricity distributor is, details of the characteristics of the supply and importantly the distribution charges that are applicable to your premises.

¹¹ These guidance notes are provided for additional information and do not form part of the application of charges.

1.7. The 21-digit number is normally presented in two sections as shown in the following diagram. The top section is supplementary data which gives information about the characteristics of supply, while the bottom 'core' is the unique identifier.

Full MPAN diagram



- 1.8. Generally, you will only need to know the Distributor ID and LLFC to identify the distribution charges for your premises. However, there are some premises where charges are specific to that site. In these instances, the charges are identified by the MPAN core. The Distributor ID for SP Distribution is 18. Other Distributor IDs can be referenced in the glossary.
- 1.9. Additionally, it can be useful to understand the profile class provided in the supplementary data. The profile class will be a number between 00 and 08. The following list provides details of the allocation of profile classes to types of customers:
 - '01' Domestic customers with unrestricted supply
 - '02' Domestic customers with restricted load, for example off-peak heating
 - '03' Non-domestic customers with unrestricted supply
 - '04' Non-domestic customers with restricted load, for example off-peak heating
 - '05' Non-domestic maximum demand customers with a Load Factor of less than 20%
 - '06' Non-domestic maximum demand customers with a Load Factor between 20% and 30%
 - '07' Non-domestic maximum demand customers with a Load Factor between 30% and 40%

- '08' Non-domestic maximum demand customers with a Load Factor over 40% or non-half hourly metered generation customers
- '00' Half-hourly metered, demand and generation customers
- 1.10. Unmetered Supplies will be allocated to profile class 01, 08 or 00 depending on the type of load or the measurement method of the load.
- 1.11. The allocation of the profile class will affect your charges. If you feel that you have been allocated the wrong profile class, please contact your Supplier as they are responsible for this.

Your charges

- 1.12. All distribution charges that relate to our Distributor ID 13 are provided in this statement.
- 1.13. You can identify your charges by referencing your LLFC, from Annex 1. If the MPAN is for a Designated EHV Property, then the charges will be found in Annex 2. In a few instances, the charges may be contained in Annex 3 or Annex 6. When identifying charges in Annex 2, please note that some LLFCs have more than one charge. In this instance, you will need to select the correct charge by cross-referencing with the MPAN core provided in the table.
- 1.14. Once you have identified which charge structure applies to your MPAN then you will be able to calculate an estimate of your distribution charge using the calculator provided in the spreadsheet 'Schedule of charges and other tables' found in the sheet called 'Charge Calculator'. This spreadsheet can be downloaded from

https://www.scottishpower.com/pages/connections_use_of_system_and_metering_services.aspx.

Reducing your charges

1.15. The most effective way to reduce your energy charges is to reduce your consumption by switching off or using more energy efficient appliances. However, there are also other potential opportunities to reduce your distribution charges; for example, it may be beneficial to shift demand or generation to a better time period. Demand use is likely to be cheaper outside peak periods and generation credits more beneficial during peak periods, although the ability to directly benefit will be linked to the structure of your supply charges.

1.16. The calculator mentioned above provides the opportunity to establish a forecast of the change in distribution charges that could be achieved if you are able to change any of the consumption related inputs.

Reactive power and reactive power charges

- 1.17. Reactive power is a separately charged component of connections that are half hourly metered. Reactive power charges are generally avoidable if 'best practice' design of the properties' electrical installation has been provided in order to maintain a power factor between 0.95 and unity at the Metering Point.
- 1.18. Reactive Power (kVArh) is the difference between working power (active power measured in kW) and total power consumed (apparent power measured in kVA). Essentially it is a measure of how efficiently electrical power is transported through an electrical installation or a Distribution System.
- 1.19. Power flowing with a power factor of unity results in the most efficient loading of the Distribution System. Power flowing with a power factor of less than 0.95 results in much higher losses in the Distribution System, a need to potentially provide higher capacity electrical equipment and consequently a higher bill for you the consumer. A comparatively small improvement in power factor can bring about a significant reduction in losses since losses are proportional to the square of the current.
- 1.20. Different types of electrical equipment require some 'reactive power' in addition to 'active power' in order to work effectively. Electric motors, transformers and fluorescent lighting, for example, may produce poor power factors due to the nature of their inductive load. However, if good design practice is applied then the poor power factor of appliances can be corrected as near as possible to source. Alternatively, poor power factor can be corrected centrally near to the meter.
- 1.21. There are many advantages that can be achieved by correcting poor power factor. These include: reduced energy bills through lower reactive charges, lower capacity charges and reduced power consumption and reduced voltage drop in long cable runs.

Site-specific EDCM charges

1.22. A site classified as a Designated EHV Property is subject to a locational-based charging methodology (referred to as EDCM) for higher voltage network users. Distributors use one of two approved approaches: Long Run Incremental Cost

- (LRIC) or Forward Cost Pricing (FCP); we use the FCP. The EDCM will apply to Customers connected at EHV or connected at HV and metered at a HV Substation
- 1.23. EDCM charges and credits are site-specific, reflecting the degree to which the local and higher voltage networks have the capacity to serve more demand or generation without the need to upgrade the electricity infrastructure. The charges also reflect the networks specifically used to deliver the electricity to the site as well as the usage at the site. Generators with non-intermittent output and deemed to be providing beneficial support to our networks may qualify to receive credit.
- 1.24. The charges under the EDCM comprise of the following individual components:
 - a) **Fixed charge (pence/MPAN/day)** This charge recovers operational costs associated with those connection assets that are provided for the 'sole' use of the customer. The value of these assets is used as a basis to derive the charge.
 - b) Capacity charge (pence/kVA/day) This charge comprises the relevant FCP component, the National Grid Electricity Transmission cost and other regulated costs.

Capacity charges are levied on the MIC, MEC, and any exceeded capacity. You may wish to review your MIC or MEC periodically to ensure it remains appropriate for your needs as you may be paying for more capacity than you require. If you wish to make changes contact us via the details in paragraph 1.12

The FCP cost is locational and reflects our assessment of future network reinforcement necessary at the voltage of connection (local) and beyond at all higher voltages (remote) relevant to the customer's connection. This results in the allocation of higher costs in more capacity congested parts of the network reflecting the greater likelihood of future reinforcement in these areas, and the allocation of lower costs in less congested parts of the network. The local FCP cost is included in the capacity charge.

Our regulated costs include direct and indirect operational costs and a residual amount to ensure recovery of our regulated allowed revenue. The capacity charge recovers these costs using the customer usage profile and the relevant assets being used to transport electricity between the source substation and customer's Metering Point.

- c) Super-red unit charge (pence/kWh) This charge recovers the remote FCP component. The charge is positive for import and negative for export which means you can either reduce your charges by minimising consumption or increasing export at those times. The charge is applied to consumption during the Super-red time period as detailed in Annex 2.
- 1.25. Future charge rates may be affected by consumption during the Super-red period, therefore reducing consumption in the Super-red time period may be beneficial.
- 1.26. Reactive Power The EDCM does not include a separate charge component for any reactive power flows (kVAr) for either demand or generation. However, the EDCM charges do reflect the effect on the network of the customer's power factor; for example, unit charges can increase if your site power factor is poor (lower than 0.95). Improving your site's power factor will also reduce the maximum demand (kVA) for the same power consumed in kW thus providing scope to reduce your agreed capacity requirements.

Annex 1 - Schedule of charges for use of the distribution system by LV and HV Designated Properties, and Unmetered Supplies

SP Distribution - Effective from 1 April 2021 - Final LV and HV charges

Time Bands for LV and HV Designated Properties										
Time periods	Red Time Band	Amber Time Band	Green Time Band							
Monday to Friday (Including Bank Holidays) All Year	16.30 - 19.30	08.00 - 16.30 19.30 - 22.30	00.00 - 08.00 22.30 - 00.00							
Saturday and Sunday All Year		16.00 - 20.00	00.00 - 16.00 20.00 - 00.00							
Notes	All the above times a	re in UK Clock time								

Time Bands	for Unmetere	d Properties					
	Black Time Band	Yellow Time Band	Green Time Band				
Monday to Friday (Including Bank Holidays) June to August Inclusive		08.00 - 22.30	00.00 - 08.00 22.30 - 00.00				
Monday to Friday (Including Bank Holidays) November to February Inclusive	16.30 - 19.30	08.00 - 16.30 19.30 - 22.30	00.00 - 08.00 22.30 - 00.00				
Monday to Friday (Including Bank Holidays) March, April, May and September, October		08.00 - 22.30	00.00 - 08.00 22.30 - 00.00				
Saturday and Sunday All year		16.00 - 20.00	00:00-16:00 20:00-00:00				
Notes	All the above times are in UK Clock time						

Tariff name	Open LLFCs	PCs	Red/black unit charge p/kWh	Amber/yellow unit charge p/kWh	Green unit charge p/kWh	Fixed charge p/MPAN/day	Capacity charge p/kVA/day	Exceeded capacity charge p/kVA/day	Reactive power charge p/kVArh	Closed LLFCs
Domestic Aggregated	100, 101, 110, 111, 114, 115, 118, 119, 120, 121, 160, 161, 162, 163, 180	1-2	10.155	2.030	1.170	4.76				
Domestic Aggregated (related MPAN)	112, 113, 116, 117, 132, 133, 136, 137, 164, 165, 166	2	10.155	2.030	1.170					130, 134, 135
Non-Domestic Aggregated	201, 204, 221, 224, 260, 280	3, 4 or 5-8	11.609	2.173	1.174	6.04				200, 202, 203, 205, 220, 222, 400, 401, 402, 404
Non-Domestic Aggregated (related MPAN)	225, 240, 241, 301, 302	4	11.609	2.173	1.174					223, 242, 243, 244, 245, 246
LV Site Specific	500, 504	0	8.181	1.813	1.163	23.42	2.50	3.69	0.235	
LV Sub Site Specific	506, 507	0	5.309	1.501	1.154	8.39	4.51	5.14	0.137	
HV Site Specific	501, 505	0	4.301	1.400	1.151	124.35	4.96	6.12	0.102	
Unmetered Supplies	900, 901, 902, 903, 910	0, 1 or 8	22.728	2.342	1.596					904, 905, 906, 907, 908, 909
LV Generation Aggregated	781, 782, 783, 784, 785	0	-6.441	-0.631	-0.016					
LV Sub Generation Aggregated	602	0	-5.689	-0.548	-0.014					
LV Generation Site Specific	603, 604, 607, 608	0	-6.441	-0.631	-0.016				0.203	
LV Generation Site Specific no RP charge	794, 795	0	-6.441	-0.631	-0.016					
LV Sub Generation Site Specific	609, 610	0	-5.689	-0.548	-0.014				0.182	
LV Sub Generation Site Specific no RP charge	796, 797	0	-5.689	-0.548	-0.014					
HV Generation Site Specific	605, 606, 611, 612	0	-3.733	-0.316	-0.006	90.67			0.156	
HV Generation Site Specific no RP charge	798, 799	0	-3.733	-0.316	-0.006	90.67				

Annex 2 - Schedule of charges for use of the distribution system by Designated EHV Properties (including LDNOs with Designated EHV Properties/end-users)

SP Distribution - Effective from 1 April 2021 - Final EDCM charges

Time Periods for Des	Time Periods for Designated EHV Properties								
Time periods	Super Red Time Band								
Monday to Friday (Including Bank Holidays) June to August Inclusive									
Monday to Friday (Including Bank Holidays) November to February Inclusive	16:30 - 19:30								
Notes	All the above times are in UK Clock time								

Import Unique Identifier	LLFC	Import MPANs/MSIDs	Export Unique Identifier	LLFC	Export MPANs/MSIDs	Name	Import Super Red unit charge (p/kWh)	Import fixed charge (p/day)	Import capacity charge (p/kVA/day)	Import exceeded capacity charge (p/kVA/day)	Export Super Red unit charge (p/kWh)	Export fixed charge (p/day)	Export capacity charge (p/kVA/day)	Export exceeded capacity charge (p/kVA/day)
800	800	1800060775972	644	644	1800060775990	Rhodders	-	41.80	2.16	2.16	-	695.80	0.05	0.05
801	801	1800060004220	MSID 8182	MSID 8182	MSID 8182	Minsca	-	431.28	-	-	-	-	-	-
802	802	1800060539962	683	683	1800060539971	Bankend Rig	-	142.95	3.65	3.65	-	5380.34	0.05	0.05
803	803	1800060532708	684	684	1800060532717	Barlockhart Moor	-	174.58	2.29	2.29	-	9775.64	0.05	0.05
804	804	1800060532726	685	685	1800060532735	Blantyre Muir	-	403.32	0.63	0.63	-	6355.61	0.05	0.05
805	805	1800060587850	693	693	1800060587869	Hunterston WF	-	115.68	1.09	1.09	-	8634.99	0.05	0.05
806	806	1800060532647	688	688	1800060532656	Middleton Farm	-	250.14	2.20	2.20	-	5682.95	0.05	0.05
807	807	1800060532665	689	689	1800060532674	Neilston Community	-	147.69	2.27	2.27	-	6972.01	0.05	0.05
808	808	1800053653870	681	681	1800053653880	Garlaff Landfill	ı	104.62	0.61	0.61	-	-		-
809	809	1800054992968	629	629	1800054992977	Hagshaw Hill Extension	ı	782.34	0.63	0.63	-	19756.91	0.05	0.05
811	811	1800060328035	671	671	1800060328044	Muirhall	ı	372.02	2.17	2.17	-	8928.39	0.05	0.05
812	812	1800060372113	672	672	1800060372122	Burnfoot	ı	125.04	0.72	0.72	-	8725.34	0.05	0.05
813	813	1800060532498	690	690	1800060532503	Westfield WF	ı	66.12	1.12	1.12	-	7768.23	0.05	0.05
814	814	1800060532683	691	691	1800060532692	Barmoor WF	ı	219.47	2.38	2.38	-	20749.57	0.05	0.05
815	815	1800060566984	692	692	1800060566993	Nutberry WF		883.43	2.16	2.16	-	16724.85	0.05	0.05
816	816	1800060652454	695	695	1800060652463	Carcreugh WF	-	342.45	0.70	0.70	-	6990.13	0.05	0.05
817	817	1800060567668				Magnox	-	403.22	1.81	1.81				
818	818	1800060642767	700	700	1800060642776	West Browncastle WF	-	552.57	0.70	0.70	-	31281.08	0.05	0.05
819	819	1800060632661	699	699	1800060632670	Viridor (Waste energy)	-	1617.07	2.41	2.41	-	9688.96	0.05	0.05
820	820	1800060289486	620	620	1800060289510	Craigengelt	-	164.60	0.74	0.74	-	22483.38	0.05	0.05
821	821	1800054865132	621	621	1800054865141	Greenknowes	ı	676.87	0.69	0.69	-	40611.94	0.05	0.05
822	822	1800060683754	703	703	1800060683763	Ewe Hill Dumfries WF	ı	516.26	2.38	2.38	-	23290.60	0.05	0.05
823	823	1800060697223	704	704	1800060697232	Langhope Rig (D) WF	ı	46.46	1.35	1.35	-	1523.66	0.05	0.05
824	824	1800060674253	705	705	1800060674262	Muirhall Extention WF	ı	59.56	2.22	2.22	-	3548.86	0.05	0.05
825	825	1800060159192	625	625	1800060159208	Aikengall	-	2176.14	-	-	-	9377.86	0.05	0.05
826	826	1800053646251	626	626	1800053646260	Hagshaw Hill	-	38.49	2.31	2.31	-	1210.13	0.05	0.05
827	827	1800053646190	627	627	1800053646206	Gallow Rig	-	134.23	2.21	2.21	-	-	-	-
828	828	1800053646172	628	628	1800053646181	Polwhat Rig	-	159.66	2.18	2.18	-	-	-	-
829	829	1800054738267	624	624	1800054738276	Greendykeside	-	57.87	2.25	2.25	-	4060.81	0.05	0.05

SS2	Import Unique Identifier	LLFC	Import MPANs/MSIDs	Export Unique Identifier	LLFC	Export MPANs/MSIDs	Name	Import Super Red unit charge (p/kWh)	Import fixed charge (p/day)	Import capacity charge (p/kVA/day)	Import exceeded capacity charge (p/kVA/day)	Export Super Red unit charge (p/kWh)	Export fixed charge (p/day)	Export capacity charge (p/kVA/day)	Export exceeded capacity charge (p/kVA/day)
SS2 832 1800059449027 632 6302 1800059484036 Bodonat (Emly Bank)	30	830	1800053647237	630	630	1800053647246	Dun Law	=	33.47	2.24	2.24	-	-	-	-
S33 S33 S30,0005549045 S32 S33 S30,005549054 Solved ((Nought-sident)) - 121,00 2,19 2,19 .	.31	831	1800053647194	631	631	1800053647200	EPR Scotland Ltd	=	267.50	2.34	2.34	-	-	-	-
SAM	32	832	1800053648027	632	632	1800053648036	Bowbeat (Emly Bank)	-	173.35	2.17	2.17	-	-	-	-
1836 8806 180005864786 839 638 18000586478727 Sharks & McChewn S4	33	833	1800053648045	633	633	1800053648054	Bowbeat (Roughsidehill)	-	121.00	2.19	2.19	-	-	-	-
838 838 8300.053647506 638 638 638 638 638 6300.05364766 Sharks & McEwan S	34	834	1800053647380	634	634	1800053647399	Harehill	-	120.57	2.24	2.24	-	-	-	-
ST	35	835	1800053647618	635	635	1800053647627	Shanks & McEwan 3&4	-	113.05	2.42	2.42	-	-	-	-
Base	36	836	1800053647636	636	636	1800053647645	Shanks & McEwan 5	-	26.53	2.15	2.15	-	-	-	-
889 1900053950948 639 639 639 639 639 639 639 639053950958 Wetherhill -	37	837	1800053653843	637	637	1800053653852	Crystal Rig	-	618.73	0.62	0.62	-	-	-	-
B40	38	838	1800053694167	638	638	1800053694440	Haupland Muir (Ardrossan)	-	7.00	0.75	0.75	-	232.32	0.05	0.05
B41	39	839	1800053950949	639	639	1800053950958	Wetherhill	-	1221.04	-	-	-	-	-	-
B41	40	840	1800053434271	640	640	1800053883993	Artfield WF	-	810.96	-	-	-	-	-	-
B42	41			641				-		2.27	2.27	-	-	-	_
B43								-		1		-	-	-	_
B44								-		-	-	-	24687.35	0.05	0.05
845 845 1800054498470 645 645 1800054498480 Steven's Croft Biomass - 4382.53 0.62 0.62 - 1							- ***	-		0.73	0.73	-	-	-	-
847							100	_				_	_	_	-
B48								_				_	14451.44	0.05	0.05
850								_				_	3264.51	0.05	0.05
B51				1				_					22335.61	0.05	0.05
B52				030	030	1000000231001		_				_	22355.01	0.03	0.03
Babcock Thorn				ene	ene	19000000042711		-					29901.66	0.05	0.05
B54				090	090	1000000042711		-				-	29901.00	0.05	0.05
855 855 1800060241304 655 655 1800060241313 Pateshill - 24.73 2.25 2.25 - 138 856 856 1800035239460 Tesco				CE A	CE A	1900052046507		-							
856								-				-	1384.84	0.05	0.05
B58				000	000	1800060241313		-				-	1384.84	0.05	0.05
859 859 1800035320127 697 697 1800060630637 GlaxoSmithKline - 25518.25 1.76 1.76 - 269 680 880 1800060852030 666 666 1800060852049 Gevens Wind Farm - 24.62 0.67 0.67 - 558 681 1800035324780 Weir Pumps - 1856.14 4.97 4.97 4.97 4.97 4.97 4.97 4.97 4.97 4.97 4.97 4.97 4.97 4.97 4.97 4.97 4.97 4.97 4.97 4.97 4.97 4.97 4.97 4.97 4.97 4.97 4.97 4.97 4.97 4.97 4.97 4.97 4.97 4.97 4.97 4.97 4.97 4.97 4.97 4.97 4.97 4.97 4.97 4.97 4.97 4.97 4.97 4.97 4.97 4.97 4.97 4.97 4.97 4.97 4.97 4.97 4.97 4.97 4.97 4.97 4.97 4.97 4.97 4.97 4.97 4.97 4.97 4.97 4.97 4.97 4.97 4.97 4.97 4.97 4.97 4.97 4.97 4.97 4.97 4.97 4.97 4.97 4.97 4.97 4.97 4.97 4.97 4.97 4.97 4.97 4.97 4.97 4.97 4.97 4.97 4.97 4.97 4.97 4.97 4.97 4.97 4.97 4.97 4.97 4.97 4.97 4.97 4.97 4.97 4.97 4.97 4.97 4.97 4.97 4.97 4.97 4.97 4.97 4.97 4.97 4.97 4.97 4.97 4.97 4.97 4.97 4.97 4.97 4.97 4.97 4.97 4.97 4.97 4.97 4.97 4.97 4.97 4.97 4.97 4.97 4.97 4.97 4.97 4.97 4.97 4.97 4.97 4.97 4.97 4.97 4.97 4.97 4.97 4.97 4.97 4.97 4.97 4.97 4.97 4.97 4.97 4.97 4.97 4.97 4.97 4.97 4.97 4.97 4.97 4.97 4.97 4.97 4.97 4.97 4.97 4.97 4.97 4.97 4.97 4.97 4.97 4.97 4.97 4.97 4.97 4.97 4.97 4.97 4.97 4.97 4.97 4.97 4.97 4.97 4.97 4.97 4.97 4.97 4.97 4.97 4.97 4.97 4.97 4.97 4.97 4.97 4.97 4.97 4.97 4.97 4.97 4.97 4.97 4.97 4.97 4.97 4.97 4.97 4.97 4.97 4.97 4.97 4.97 4.97 4.97 4.97 4.97 4.97 4.97 4.97 4.97 4.97 4.97 4.97 4.97 4.97 4.97 4.97 4.97 4.97 4.97 4.97 4.97 4.97 4.97 4.97 4.97 4.97 4.97 4.97 4.97 4.97 4.97 4.97 4.97 4.9								-							
860 860 1800060852030 666 666 1800060852049 Gevens Wind Farm - 24.62 0.67 0.67 - 558 861 861 1800035324780 Weir Pumps - 1856.14 4.97 4.97 862 862 1800035317453 Dupont (UK) Ltd - 73811.07 3.65 3.65 863 1800060207438 663 663 1800060207447 North Rhins - 322.56 2.30 2.30 - 969 864 864 1800060799038 698 698 1800060799047 Tod Hills Windfarm - 81.53 1.59 - 895 865 865 1800060877284 670 670 180006087293 Hoprigshiels - 271.36 2.25 2.25 - 1428 866 866 1800051523646 Calachem - 10738.33 9.53 9.53 867 1800005080925 664 664 1800060809034 MuirHall Extensio								-							
861								-				-	2696.37	0.05	0.05
862 862 1800035317453 Dupont (UK) Ltd - 73811.07 3.65 3.65 863 863 1800060207438 663 1800060207447 North Rhins - 322.56 2.30 2.30 - 998 864 864 1800060709038 698 698 1800060709047 Tod Hills Windfarm - 81.53 1.59 1.59 - 895 865 1800060877284 670 670 1800060877293 Hoprigshiels - 271.36 2.25 2.25 - 1428 866 866 1800051523646 Calachem - 10738.33 9.53 9.53 867 867 1800035325436 Norbord - 21711.38 1.27 1.27 868 868 180006080025 664 664 180006080934 MuirHall Extension II WF - 60.63 2.24 2.24 - 519 870 180006963650 710 710 1800069096369 Millerhill EFW - 1954.20 3.04 3.04 -0.010 732 873 1873				666	666	1800060852049		-				-	5587.37	0.05	0.05
863 863 1800060207438 663 1800060207447 North Rhins - 322.56 2.30 2.30 - 969 864 864 1800060799038 698 698 1800060799047 Tod Hills Windfarm - 81.53 1.59 1.59 - 895 865 1800060877284 670 670 1800060877293 Hoprigshiels - 271.36 2.25 2.25 - 1426 866 866 1800051523646 - Calachem - 210738.33 9.53 9.53 867 867 1800035325436 - Norbord - 21711.38 1.27 1.27 868 888 1800060809025 664 664 1800060809034 Hulf-all Extension II WF - 60.63 2.24 2.24 - 519 870 873 1800069450481 673 1800060450490 Millerhill EFW - 1954.20 3.04 3.04 -0.010 732							•	-							
864 864 1800060709038 698 698 1800060709047 Tod Hills Windfarm - 81.53 1.59 1.59 - 895 865 865 1800060877284 670 670 1800060877293 Hoprigshiels - 271.36 2.25 2.25 - 1426 866 866 1800051523646 - Calachem - 10738.33 9.53 9.53 867 867 1800035325436 - Norbord - 21711.38 1.27 1.27 868 868 180006089025 664 664 180006089034 MuirHall Extension II WF - 60.63 2.24 2.24 - 519 870 870 180006093650 710 710 180006093669 Millerhill EFW - 1954.20 3.04 3.04 -0.010 732 873 873 1800060450481 673 1800060450490 Millour Hill - 235.47 0.67 0.67 - 16								-							
865 865 1800060877284 670 670 1800060877293 Hoprigshiels - 271.36 2.25 2.25 - 1426 866 866 1800051523646 - Calachem - 10738.33 9.53 9.53 867 867 1800035325436 - Norbord - 21711.38 1.27 1.27 868 868 1800060809025 664 664 1800060809034 MuirHall Extension II WF - 60.63 2.24 2.24 - 519 870 870 1800060963650 710 710 1800060963669 Millerhill EFW - 1954.20 3.04 3.04 -0.010 732 873 873 1800060450481 673 673 1800060450490 Millor Hill - 235.47 0.67 0.67 - 1620								-					9694.37	0.05	0.05
866 866 1800051523646 Calachem - 10738.33 9.53 9.53 867 867 1800035325436 Norbord - 21711.38 1.27 1.27 868 868 1800060809025 664 664 1800060809034 MuirHall Extension II WF - 60.63 2.24 2.24 - 519 870 870 180006983650 710 710 180006993669 Millerhill EFW - 1954.20 3.04 3.04 -0.010 732 873 873 180006450481 673 673 1800060450490 Millor Hill - 235.47 0.67 0.67 - 1620								-					8957.25	0.05	0.05
867 867 1800035325436 Norbord - 21711.38 1.27 1.27 868 868 1800060809025 664 664 1800060809034 MuirHall Extension II WF - 60.63 2.24 2.24 - 519 870 870 1800060963650 710 710 1800060963669 Millerhill EFW - 1954.20 3.04 3.04 -0.010 732 873 1800060450481 673 673 1800060450490 Millour Hill - 235.47 0.67 0.67 - 1620				670	670	1800060877293		-				-	14280.69	0.05	0.05
868 868 1800060809025 664 664 1800060809034 MuliHall Extension II WF - 60.63 2.24 2.24 - 519 870 870 1800060963650 710 710 1800060963669 Millerhill EFW - 1954.20 3.04 3.04 -0.010 732 873 873 1800060450481 673 673 1800060450490 Millour Hill - 235.47 0.67 0.67 - 1620								-							
870 870 180060963650 710 710 1800060963669 Millerhill EFW - 1954.20 3.04 3.04 -0.010 732 873 1800060450481 673 673 1800060450490 Millour Hill - 235.47 0.67 0.67 - 1620	67							-							
873 873 1800060450481 673 673 1800060450490 Millour Hill - 235.47 0.67 0.67 - 1620								-					5196.77	0.05	0.05
								-				-0.010	7328.95	0.05	0.05
874 874 1800060441380 674 674 1800060441399 Glenkerie - 417.00 2.23 2.23 - 1615	73	873	1800060450481			1800060450490	Millour Hill	-	235.47	0.67	0.67	-	16209.22	0.05	0.05
	74	874	1800060441380	674	674	1800060441399	Glenkerie	-	417.00	2.23	2.23	-	16153.94	0.05	0.05
875 875 1800060450524 675 675 1800060450533 Kelbum (A) - 192.32 2.33 2.33 - 960	75	875	1800060450524	675	675	1800060450533	Kelburn (A)	-	192.32	2.33	2.33	-	9607.47	0.05	0.05
876 876 1800060450542 676 676 1800060450551 Kelbum (B) - 192.32 2.34 2.34 - 960	76	876	1800060450542	676	676	1800060450551	Kelburn (B)	-	192.32	2.34	2.34	-	9607.47	0.05	0.05
877 877 1800060450506 677 677 1800060450515 Little Raith - 211.09 0.74 0.74 - 580	.77	877	1800060450506	677	677	1800060450515	Little Raith	-	211.09	0.74	0.74	-	5805.00	0.05	0.05
878 878 1800060445640 678 678 1800060445659 Drone Hill - 583.47 0.66 0.66 - 2861	78	878	1800060445640	678	678	1800060445659	Drone Hill	-	583.47	0.66	0.66	-	28616.08	0.05	0.05
879 879 1800060845812 680 680 1800060845821 Pearie Law Wind Farm - 334.64 2.22 2.22 - 1734	79	879	1800060845812	680	680	1800060845821	Pearie Law Wind Farm	-	334.64	2.22	2.22	-	17341.95	0.05	0.05
880 880 1800060673222 701 701 1800060673231 Earlseat WF - 172.62 2.26 2.26 - 1305	80	880	1800060673222	701	701	1800060673231	Earlseat WF	-	172.62	2.26	2.26	-	13096.84	0.05	0.05
	81	881	1800060740288	702	702				576.28	0.66	0.66	-	34461.81	0.05	0.05
· · · · · · · · · · · · · · · · · · ·												-	4652.99	0.05	0.05
883 883 1800053647742 636 636 1800053647645 Shanks & McEwan 6 - 76.73 2.15 2.15 -								-			_	-	-	-	-
								-				-	12674.84	0.05	0.05
								-				-	31800.28	0.05	0.05

Import Unique Identifier	LLFC	Import MPANs/MSIDs	Export Unique Identifier	LLFC	Export MPANs/MSIDs	Name	Import Super Red unit charge (p/kWh)	Import fixed charge (p/day)	Import capacity charge (p/kVA/day)	Import exceeded capacity charge (p/kVA/day)	Export Super Red unit charge (p/kWh)	Export fixed charge (p/day)	Export capacity charge (p/kVA/day)	Export exceeded capacity charge (p/kVA/day)
887	887	1800060749661	706	706	1800060749670	Polmadie (Waste energy A)	-	1275.17	3.34	3.34	-	5393.82	0.05	0.05
888	888	1800060817230	MSID 8732	MSID 8732	MSID 8732	Glenchamber	-	121.50	0.84	0.84	-	15771.17	0.05	0.05
889	889	1800060819273	708	708	1800060819282	Penmansheill	-	258.50	0.72	0.72	-	39046.35	0.05	0.05
890	890	1800061032840	MSID 8366	MSID 8366	MSID 8366	Solwaybank	-	182.10	1.07	1.07	-	22822.97	0.05	0.05
891	891	1800060863723	668	668	1800060863732	Tormywheel	-	63.46	2.19	2.19	-	11268.55	0.05	0.05
892	892	1800060872755	669	669	1800060872764	Quixwood Wind Farm	-	326.40	0.71	0.71	-	29445.79	0.05	0.05
MSID 8083	MSID 8083	MSID 8083				Dumbarton	-	-	1.52	1.52				
MSID 8085	MSID 8085	MSID 8085				Stirling Road	-	-	1.31	1.31				
MSID 8334	MSID 8334	MSID 8334	MSID 8334	MSID 8334	MSID 8334	Markinch	-	4078.37	0.68	0.68	-	23581.12	0.05	0.05
MSID 8339	MSID 8339	MSID 8339	MSID 8339	MSID 8339	MSID 8339	Harehill Extension	-	260.65	2.45	2.45	-	9181.76	0.05	0.05
MSID 8341	MSID 8341	MSID 8341	MSID 8341	MSID 8341	MSID 8341	Andershaw WF	-	208.97	2.41	2.41	-	28514.92	0.05	0.05
MSID 8347	MSID 8347	MSID 8347	MSID 8347	MSID 8347	MSID 8347	Assel Valley	-	2188.39	0.63	0.63	-	51778.79	0.05	0.05
MSID 8348	MSID 8348	MSID 8348	MSID 8348	MSID 8348	MSID 8348	Auchrobert	-	353.37	0.66	0.66	-	17212.05	0.05	0.05
MSID 8349	MSID 8349	MSID 8349	MSID 8349	MSID 8349	MSID 8349	Harburnhead	-	50.02	2.17	2.17	-	11784.31	0.05	0.05
MSID 8359	MSID 8359	MSID 8359	MSID 8360	MSID 8360	MSID 8360	Broxburn ESS	-	1658.16	0.92	0.92	-	1658.16	0.05	0.05
310	310	1800036579036				Magco	-	431.08	7.04	7.04				
311	311	1800035324497				Stirling University	_	431.08	4.20	4.20				
312	312	1800035324530				Glenochil Distillery	_	431.08	9.54	9.54				
313	313	1800053648310				Longannet Power Station	_	431.08	10.37	10.37				
314	314	1800035327674				Cameron Ironworks	_	431.08	4.86	4.86				
315	315	1800035313398				Shin-Etsu	_	16887.73	4.00	4.00				
316	316	1800035344100				United Biscuits	-	431.08	5.46	5.46				
318	318	1800035337584				Balfours	-	431.08	0.98	0.98				
319	319	1800035331634				NB Distillery	-	431.08	3.09	3.09				
320	320	1800035340220				Finnart BP	_	18444.50	2.82	2.82				
321	321	1800035346589				Texas Instruments	-	862.15	7.34	7.34				
322	322	1800035346817				Glasgow Airport	_	431.08	11.30	11.30				
323	323	1800035346817				BP Dalmeny	-	12843.52	1.56	1.56				
324	324	1800035320648				Edinburgh Dock North	-	24197.30	1.68	1.68				
326	324	1800035334227	755	755	1800053646224	ŭ .	-	3.88	2.78	2.78	-1.815	427.19	0.05	0.05
328	328		755 750	750	1800053646224	Bonnington Power Station	-	384.13	1.55	1.55	-1.815	6065.34	0.05	0.05
329	328	1800060586917 1800060397697	750	750	1800060586926	Cathkin Braes Wind Farm New Glasgow South Hospital	-	11138.06	5.43	5.43	-	6065.34	0.05	0.05
330	330	1800060397697	752	752	1800060614741	Torrance WF		91.12	1.61	1.61		7776.84	0.05	0.05
331	331	1800060614714	754	754			-	158.94	2.17	2.17	-	5857.12	0.05	0.05
332	332	1800060613543	756	756	1800060613552 1800060709029	Scottish Enterprise (Samsung WTTF) Torrance Windfarm Extension	-	139.43	1.78	1.78	-	7862.86	0.05	0.05
334	334		756	756	1800060709029		0.068	559.38	7.22	7.22	-	7862.86	0.05	0.05
TBA 2A	TBA 2A	1800035327070 TBA 2A	TBA 2B	TBA 2B	TBA 2B	Edinburgh Airport		844.43	1.77	1.77		891.36	0.05	0.05
TBA 5A			TBA 5B			Redhouse Energy Storage site (ESS)	-				-			
	TBA 5A	TBA 5A		TBA 5B	TBA 5B	Inverclyde Windfarm	-	7.43	1.07	1.07	-	1187.79	0.05	0.05
TBA 6A	TBA 6A	TBA 6A	TBA 6B	TBA 6B	TBA 6B	Harelaw Gas		22.01	1.77	1.77	-	691.87	0.05	0.05
TBA 13A	TBA 13A	TBA 13A	TBA 13B	TBA 13B	TBA 13B	Byers Brae Battery Storage		1963.86	1.77	1.77	-	1905.09	0.05	0.05
893	893	TBA 14A	711	711	TBA 14B	Netherton Gas		149.05	3.32	3.32	-	4236.51	0.05	0.05
894	894	TBA 15A	712	712	TBA 15B	Carbrain Gas		125.64	3.32	3.32	-	3571.07	0.05	0.05
TBA 16A		TBA 16A	TBA 16B	TBA 16B	TBA 16B	Leven Gas Generation	-	113.25	1.77	1.77	-	3592.44	0.05	0.05
TBA 17A	TBA 17A	TBA 17A	TBA 17B	TBA 17B	TBA 17B	Burnfoot East WF	-	8.64	2.62	2.62	-	322.40	0.05	0.05
TBA 18A	TBA 18A	TBA 18A	TBA 18B	TBA 18B	TBA 18B	Roaring Hill ESS	-	2037.80	1.77	1.77	-	2037.80	0.05	0.05
TBA 19A	TBA 19A	TBA 19A	TBA 19B	TBA 19B	TBA 19B	Carmuirs Gas	-	75.18	2.36	2.36	-0.832	3998.06	0.05	0.05

Annex 3 - Schedule of charges for use of the distribution system by preserved/additional LLF classes

	SP Dist	ribution - Effe	ective from 1	April 2021 - I	Final LV and	HV tariffs							
	Supercustomer preserved charges/additional LLFCs												
	Closed LLFCs	PCs	Red/black unit charge p/kWh	Amber/yellow unit charge p/kWh	Green unit charge p/kWh	Fixed charge p/MPAN/day	Capacity charge p/kVA/day	Exceeded capacity charge p/kVA/day	Reactive power charge p/kVArh				
Domestic Aggregated (related MPAN)	130, 134, 135	134, 135 2 10.155 2.030 1.170											
Non-Domestic Aggregated	200, 202, 203, 205, 220, 222, 400, 401, 402, 404	222, 400, 401, 3, 4 or 5-8 11.609 2.173 1.174 6.04											
Non-Domestic Aggregated (related MPAN)	223, 242, 243, 244, 245, 246	4	11.609	2.173	1.174								
Unmetered Supplies	904, 905, 906, 907, 908, 909	0, 1 or 8	22.728	2.342	1.596								
Notes:	Unit time periods are as specified in the SSC. SP Distribution uses a default tariff for invalid settlement combinations these will be charged at the Domestic Aggregated Unrestricted Rates. The Domestic and Non-Domestic Aggregated (related MPAN) tariffs are supplementary to a standard published tariff and therefore only available under these conditions. Preserved tariffs are only available to existing supplies, subject to certain conditions: a) Suppliers may not normally transfer a meter point from one preserved tariff to another preserved tariff; b) If a supply under a preserved tariff should cease, other than on change of tenancy, the preserved tariff may not normally be restored; c) Any additional load requried to be supplied on the preserved tariff must be w ithin the existing supply capacity.												

PAGE **45** OF **51**DECEMBER 2019 V0.1

Annex 4 - Charges applied to LDNOs with LV and HV end-users

SP Distribution - Effective from 1 Ap											
Time Bands for LV and HV Designated Properties											
Time periods	Amber Time Band	Green Time Band									
Monday to Friday (Including Bank Holidays) All Year	16.30 - 19.30	08.00 - 16.30 19.30 - 22.30	00.00 - 08.00 22.30 - 00.00								
Saturday and Sunday All Year		16.00 - 20.00 00.00 - 16.00 20.00 - 00.00									
Notes	All the ab	All the above times are in UK Clock time									

April 2021 - Final LDNO tariffs										
Time Bands	for Unmetere	d Properties								
	Black Time Band	Yellow Time Band	Green Time Band							
Monday to Friday (Including Bank Holidays) June to August Inclusive		08.00 - 22.30	00.00 - 08.00 22.30 - 00.00							
Monday to Friday (Including Bank Holidays) November to February Inclusive	16.30 - 19.30	08.00 - 16.30 19.30 - 22.30	00.00 - 08.00 22.30 - 00.00							
Monday to Friday (Including Bank Holidays) March to May, & September to October, Inclusive		08.00 - 22.30	00.00 - 08.00 22.30 - 00.00							
Saturday and Sunday All year		16.00 - 20.00	00:00-16:00 20:00-00:00							
Notes	All the above times are in UK Clock time									

Tariff name	Unique billing identifier	PCs	Red/black unit charge p/kWh	Amber/yellow unit charge p/kWh	Green unit charge p/kWh	Fixed charge p/MPAN/day	Capacity charge p/kVA/day	Exceeded capacity charge p/kVA/day	Reactive power charge p/kVArh
LDNO LV: Domestic Aggregated			6.188	1.237	0.713	2.98			
LDNO LV: Domestic Aggregated (related MPAN)			6.188	1.237	0.713				
LDNO LV: Non-Domestic Aggregated			7.074	1.324	0.715	3.75			
LDNO LV: Non-Domestic Aggregated (related MPAN)			7.074	1.324	0.715				
LDNO LV: LV Site Specific			4.985	1.105	0.709	14.34	1.52	2.25	0.143
LDNO LV: Unmetered Supplies			13.849	1.427	0.973				
LDNO LV: LV Generation Aggregated			-6.441	-0.631	-0.016				
LDNO LV: LV Generation Site Specific			-6.441	-0.631	-0.016				0.203
LDNO HV: Domestic Aggregated			4.025	0.805	0.464	2.00			
LDNO HV: Domestic Aggregated (related MPAN)			4.025	0.805	0.464				
LDNO HV: Non-Domestic Aggregated			4.602	0.861	0.465	2.50			
LDNO HV: Non-Domestic Aggregated (related MPAN)			4.602	0.861	0.465				
LDNO HV: LV Site Specific			3.243	0.719	0.461	9.40	0.99	1.46	0.093
LDNO HV: LV Sub Site Specific			3.461	0.978	0.752	5.53	2.94	3.35	0.089
LDNO HV: HV Site Specific			3.218	1.047	0.861	93.09	3.71	4.58	0.076
LDNO HV: Unmetered Supplies			9.009	0.928	0.633				
LDNO HV: LV Generation Aggregated			-6.441	-0.631	-0.016				
LDNO HV: LV Sub Generation Aggregated			-5.689	-0.548	-0.014				
LDNO HV: LV Generation Site Specific			-6.441	-0.631	-0.016				0.203
LDNO HV: LV Sub Generation Site Specific			-5.689	-0.548	-0.014				0.182
LDNO HV: HV Generation Site Specific			-3.733	-0.316	-0.006				0.156
LDNO HVplus: Domestic Aggregated			2.406	0.481	0.277	1.28			
LDNO HVplus: Domestic Aggregated (related MPAN)			2.406	0.481	0.277				
LDNO HVplus: Non-Domestic Aggregated			2.751	0.515	0.278	1.57			
LDNO HVplus: Non-Domestic Aggregated (related MPAN)			2.751	0.515	0.278				
LDNO HVplus: LV Site Specific			1.939	0.430	0.276	5.69	0.59	0.87	0.056
LDNO HVplus: LV Sub Site Specific			2.012	0.569	0.437	3.29	1.71	1.95	0.052
LDNO HVplus: HV Site Specific			1.852	0.603	0.496	53.65	2.14	2.64	0.044
LDNO HVplus: Unmetered Supplies			5.386	0.555	0.378				
LDNO HVplus: LV Generation Aggregated			-2.441	-0.239	-0.006				
LDNO HVplus: LV Sub Generation Aggregated			-2.450	-0.236	-0.006				
LDNO HVplus: LV Generation Site Specific			-2.441	-0.239	-0.006				0.077
LDNO HVplus: LV Sub Generation Site Specific			-2.450	-0.236	-0.006				0.078
LDNO HVplus: HV Generation Site Specific			-3.733	-0.316	-0.006	90.67			0.156
LDNO EHV: Domestic Aggregated			1.172	0.234	0.135	0.72			
LDNO EHV: Domestic Aggregated (related MPAN)			1.172	0.234	0.135				
LDNO EHV: Non-Domestic Aggregated			1.340	0.251	0.135	0.86			
LDNO EHV: Non-Domestic Aggregated (related MPAN)			1.340	0.251	0.135				
LDNO EHV: LV Site Specific			0.944	0.209	0.134	2.87	0.29	0.43	0.027
LDNO EHV: LV Sub Site Specific			0.980	0.277	0.213	1.70	0.83	0.95	0.025
LDNO EHV: HV Site Specific			0.902	0.294	0.241	26.23	1.04	1.28	0.021
LDNO EHV: Unmetered Supplies			2.624	0.270	0.184				

Tariff name	Unique billing identifier	PCs	Red/black unit charge p/kWh	Amber/yellow unit charge p/kWh	Green unit charge p/kWh	Fixed charge p/MPAN/day	Capacity charge p/kVA/day	Exceeded capacity charge p/kVA/day	Reactive power charge p/kVArh
LDNO EHV: LV Generation Aggregated			-1.189	-0.117	-0.003				
LDNO EHV: LV Sub Generation Aggregated			-1.194	-0.115	-0.003				
LDNO EHV: LV Generation Site Specific			-1.189	-0.117	-0.003				0.038
LDNO EHV: LV Sub Generation Site Specific			-1.194	-0.115	-0.003				0.038
LDNO EHV: HV Generation Site Specific			-1.818	-0.154	-0.003	44.17			0.076
LDNO 132kV/EHV: Domestic Aggregated			0.215	0.043	0.025	0.29			
LDNO 132kV/EHV: Domestic Aggregated (related MPAN)			0.215	0.043	0.025				
LDNO 132kV/EHV: Non-Domestic Aggregated			0.245	0.046	0.025	0.31			
LDNO 132kV/EHV: Non-Domestic Aggregated (related MPAN)			0.245	0.046	0.025				
LDNO 132kV/EHV: LV Site Specific			0.173	0.038	0.025	0.68	0.05	0.08	0.005
LDNO 132kV/EHV: LV Sub Site Specific			0.179	0.051	0.039	0.46	0.15	0.17	0.005
LDNO 132kV/EHV: HV Site Specific			0.165	0.054	0.044	4.95	0.19	0.24	0.004
LDNO 132kV/EHV: Unmetered Supplies			0.480	0.050	0.034				
LDNO 132kV/EHV: LV Generation Aggregated			-0.218	-0.021	-0.001				
LDNO 132kV/EHV: LV Sub Generation Aggregated			-0.219	-0.021	-0.001				
LDNO 132kV/EHV: LV Generation Site Specific			-0.218	-0.021	-0.001				0.007
LDNO 132kV/EHV: LV Sub Generation Site Specific			-0.219	-0.021	-0.001				0.007
LDNO 132kV/EHV: HV Generation Site Specific			-0.333	-0.028	-0.001	8.09			0.014
LDNO 132kV: Domestic Aggregated						0.19			
LDNO 132kV: Domestic Aggregated (related MPAN)									
LDNO 132kV: Non-Domestic Aggregated						0.19			
LDNO 132kV: Non-Domestic Aggregated (related MPAN)									
LDNO 132kV: LV Site Specific						0.19			
LDNO 132kV: LV Sub Site Specific						0.19			
LDNO 132kV: HV Site Specific						0.19			
LDNO 132kV: Unmetered Supplies									
LDNO 132kV: LV Generation Aggregated									
LDNO 132kV: LV Sub Generation Aggregated									
LDNO 132kV: LV Generation Site Specific									
LDNO 132kV: LV Sub Generation Site Specific									
LDNO 132kV: HV Generation Site Specific									
LDNO 0000: Domestic Aggregated						0.19			
LDNO 0000: Domestic Aggregated (related MPAN)									
LDNO 0000: Non-Domestic Aggregated						0.19			
LDNO 0000: Non-Domestic Aggregated (related MPAN)									
LDNO 0000: LV Site Specific						0.19			
LDNO 0000: LV Sub Site Specific						0.19			
LDNO 0000: HV Site Specific						0.19			
LDNO 0000: Unmetered Supplies									
LDNO 0000: LV Generation Aggregated									
LDNO 0000: LV Sub Generation Aggregated									
LDNO 0000: LV Generation Site Specific									
LDNO 0000: LV Sub Generation Site Specific									
LDNO 0000: HV Generation Site Specific									

Annex 5 - Schedule of line loss factors


This table has intentionally been left blank. The line loss factors that are approved by the BSC Panel for the applicable year and consequently published on the Elexon website will take precedence and be used in Settlement. This annex will be re-published once these values are available.

SP Distribution - Illustrative LLFs for year beginning 1 April 2021							
Time periods	Period 1	Period 2	Period 3	Period 4			
	(Name 1)	(Name 2)	(Name 3)	(Name 4)			
Monday to Friday March to October	23:30 – 07:30	07:30 – 23:30					
Monday to Friday November to February	23:30 – 07:30	20:00 – 23:30	07:30 – 16:00 19:00 – 20:00	16:00 – 19:00			
Saturday and Sunday All Year	23:30 – 07:30	07:30 – 23:30					
Notes	All the above times are in UK Clock time						

Generic demand and generation LLFs							
Metered voltage, respective periods and associated LLFCs							
Metered voltage	Period 1	Period 2	Period 4	Associated LLFC			
Low-voltage network							
Low-voltage substation							
High-voltage network							
High-voltage substation							
33kV generic							
33kV generic							
132kV generic							
132kV generic							

EHV site specific LLFs									
Demand									
Site	Period 1 Period 2 Period 3 Period 4 Associated								
Site 1									
Site 2									
Site 3									
Site 4									
Site 5									

EHV site specific LLFs								
Generation								
Site	Period 1 Period 2 Period 3 Period 4 Associated							
Site 1								
Site 2								
Site 3								
Site 4								
Site 5								



Annex 7 - Fixed adders for Supplier of Last Resort and Eligible Bad Debt pass-through costs

SP Distribution - Effective from 1 April 2021 - Final Supplier of Last Resort and Eligible Bad Debt Pass-Through Costs

Tariff name	Open LLFCs / LDNO unique billing identifier	PCs	Supplier of Last Resort Fixed charge adder* p/MPAN/day	Excess Supplier of Last Resort Fixed charge adder** p/MPAN/day	Eligible Bad Debt Fixed charge adder*** p/MPAN/day
Domestic Aggregated	100, 101, 110, 111, 114, 115, 118, 119, 120, 121, 160, 161, 162, 163, 180	1-2	0.01		0.19
Non-Domestic Aggregated	200, 201, 202, 203, 204, 205, 220, 221, 222, 224, 260, 280, 400, 401, 402, 404	3, 4 or 5-8			0.19
LV Site Specific	500, 504	0			0.19
LV Sub Site Specific	506, 507	0			0.19
HV Site Specific	501, 505	0			0.19
LDNO LV: Domestic Aggregated			0.01		0.19
LDNO LV: Non-Domestic Aggregated					0.19
LDNO LV: LV Site Specific					0.19
LDNO HV: Domestic Aggregated			0.01		0.19
LDNO HV: Non-Domestic Aggregated					0.19
LDNO HV: LV Site Specific					0.19
LDNO HV: LV Sub Site Specific					0.19
LDNO HV: HV Site Specific					0.19
LDNO HVplus: Domestic Aggregated			0.01		0.19
LDNO HVplus: Non-Domestic Aggregated					0.19
LDNO HVplus: LV Site Specific					0.19
LDNO HVplus: LV Sub Site Specific					0.19
LDNO HVplus: HV Site Specific					0.19
LDNO EHV: Domestic Aggregated			0.01		0.19
LDNO EHV: Non-Domestic Aggregated					0.19
LDNO EHV: LV Site Specific					0.19
LDNO EHV: LV Sub Site Specific					0.19
LDNO EHV: HV Site Specific					0.19
LDNO 132kV/EHV: Domestic Aggregated			0.01		0.19
LDNO 132kV/EHV: Non-Domestic Aggregated					0.19
LDNO 132kV/EHV: LV Site Specific					0.19

SP Distribution - Effective from 1 April 2021 - Final Supplier of Last Resort and Eligible Bad Debt Pass-Through Costs

Tariff name	Open LLFCs / LDNO unique billing identifier	PCs	Supplier of Last Resort Fixed charge adder* p/MPAN/day	Excess Supplier of Last Resort Fixed charge adder** p/MPAN/day	Eligible Bad Debt Fixed charge adder*** p/MPAN/day
LDNO 132kV/EHV: LV Sub Site Specific					0.19
LDNO 132kV/EHV: HV Site Specific					0.19
LDNO 132kV: Domestic Aggregated			0.01		0.19
LDNO 132kV: Non-Domestic Aggregated					0.19
LDNO 132kV: LV Site Specific					0.19
LDNO 132kV: LV Sub Site Specific					0.19
LDNO 132kV: HV Site Specific					0.19
LDNO 0000: Domestic Aggregated			0.01		0.19
LDNO 0000: Non-Domestic Aggregated					0.19
LDNO 0000: LV Site Specific					0.19
LDNO 0000: LV Sub Site Specific					0.19
LDNO 0000: HV Site Specific					0.19

^{*}Supplier of Last Resort pass-through costs which are recovered on a two year lag allocated to all domestic tariffs with a fixed charge (including LDNO)

^{**}Supplier of Last Resort pass-through costs which are not recovered on a two year lag allocated to all domestic tariffs with a fixed charge (including LDN

^{***}Eligible Bad Debt pass-through costs allocated to all metered demand tariffs (including LDNO)